





A Work of Art

- Laveo DryFlush toilet (no black water)
- Full bed, 6" open-cell gel memory foam
- Kohler, water-conserving shower head
- Mobile Wifi (Starlink Available)
- Firefly integrations "smart home" controls
- Sunbrella Ultra Durable, Premium fabrics
- Luxury Vinyl Plank (LVP) flooring
- Samsung Frame TV's



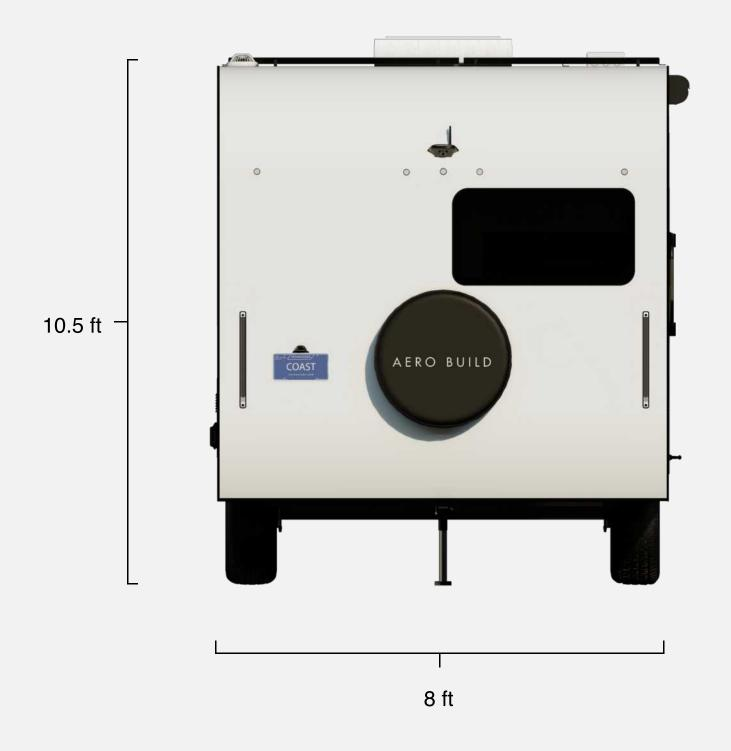
Unparalleled Technology

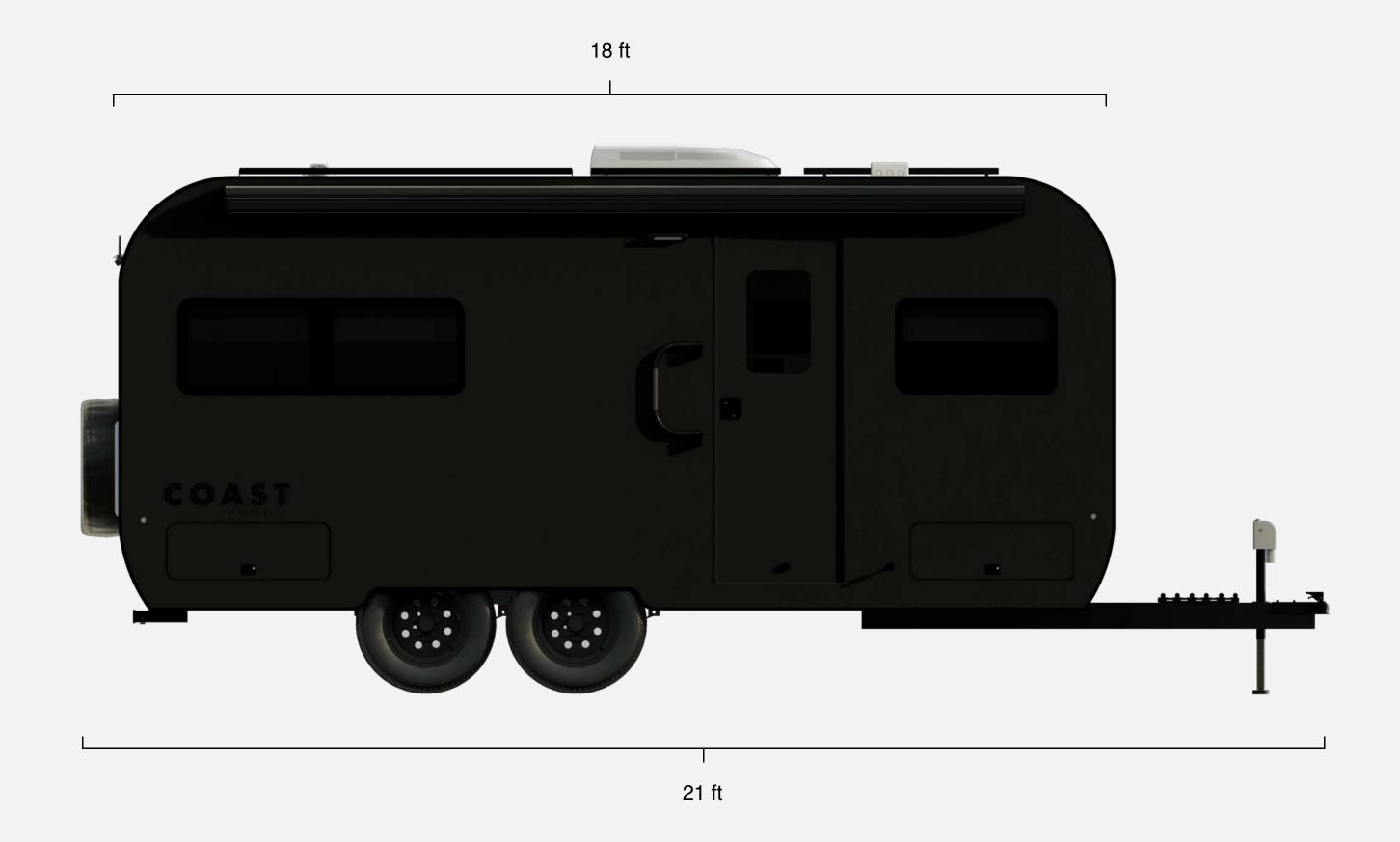
We've made it incredibly easy to interact with your Coast. Model 1 includes four interactive touchscreen panels, providing users with seamless control over cabin lighting, the air conditioning, the exterior awning and more with just one touch. You can also manage your Coast remotely from your smartphone.











Exterior Dimensions

Total exterior Length: 21'

Exterior Width: 8'

Exterior Height: 10.5'

Cabin Length: 18'

Interior Dimensions

Interior Height: 83"

Interior Width: 7' 6"

Interior Length: 17' 6"

Capacity

Maximum Trailer Capacity (GVWR):14000lbs

Estimated weight: Under 6000lbs




17ft 6in


Interior Features

- Sleeps up to 4 guests
- 6 x Insulated & Frameless Windows
- Black Out Roller Shades
- Truma A/C
- 2 x 500W Heaters
- Refrigerator: Smeg Built in 9.8 cu. Ft. refrigerator and freezer
- Microwave: Summit 1.4 cu. Ft. Stainless
- Cooktop: Summit 2-burner Induction
- Fenix Solid Surface Countertops
- Toilet: Laveo Dry Flush Toilet
- Kohler Awaken Shower Head


- 2 x 32" Samsung Frame Smart TV's
- 1 x Sony 2.1ch Soundbar and wireless Subwoofer
- Battery & water tank monitoring system w/remote monitoring
- Smart Home Controls w/remote monitoring
- Starlink Mobile Wi-Fi
- 7-gal Bosch hot water heater
- Premium Banquette Seating with Sunbrella Fabric
- Lighted Vanity Mirror
- Large Wardrobe Closet
- Overhead Storage
- Dining table (converts to daybed) 42"w x 75" L
- Primary Bed Configurations: 49" x 83"
- Mattress: 6" Open Cell Memory Foam




GATE DEFENDER ELECTRONIC TONGUE JACK



LARGE EXTERIOR STORAGE COMPARTMENTS




LIGHTWEIGHT ALUMINUM ENTRY STAIRS



ELECTRONIC ENTRY DOOR KEYPAD



TOUCH SCREEN SMART HOME CONTROLS



ELECTRONICALLY CONTROLLED TABLE PEDESTAL













Exterior Features

- Available in Black or White
- 8 x roof-mounted monocrystalline solar panels (1600 watts total)
- 2 x 3000w Inverters
- Base Lithium battery system 13.5kWh,
 Upgrade to our Coast Further™ pack with
 20kWh of Lithium
- Fresh Water Tank (gal.): 60
- Gray Water Tank (gal.): 60
- Entry Door with Electronic Key Code
- Fully Insulated Cabin and Underbelly
- Electrical: 50amp service with smart plug
- 4 x Manual Heavy Duty Stabilizer Jacks (auto-leveling system available)

- 205/75R15 Goodyear Endurance Tires
- Full Spare Tire with Branded Cover
- LED Entrance Light
- Girard Motorized Lateral Arm Electric Awning with integrated LED lighting
- Lightweight Aluminum Entry steps w/handle
- 3 x Exterior Storage Compartments
- Exterior Shower Quick Connect
- Gate Defender™ Powered Hitch Jack
- Dexter Torsion Axle Suspension
- Triple galvanized steel frame
- 2" bike rack receiver









FOR MORE INFORMATION AND TO RESERVE VISIT:

COASTRV.CO

FACTORY AND VIRTUAL TOURS ARE AVAILABLE 615.835.3551 | NASHVILLE, TN